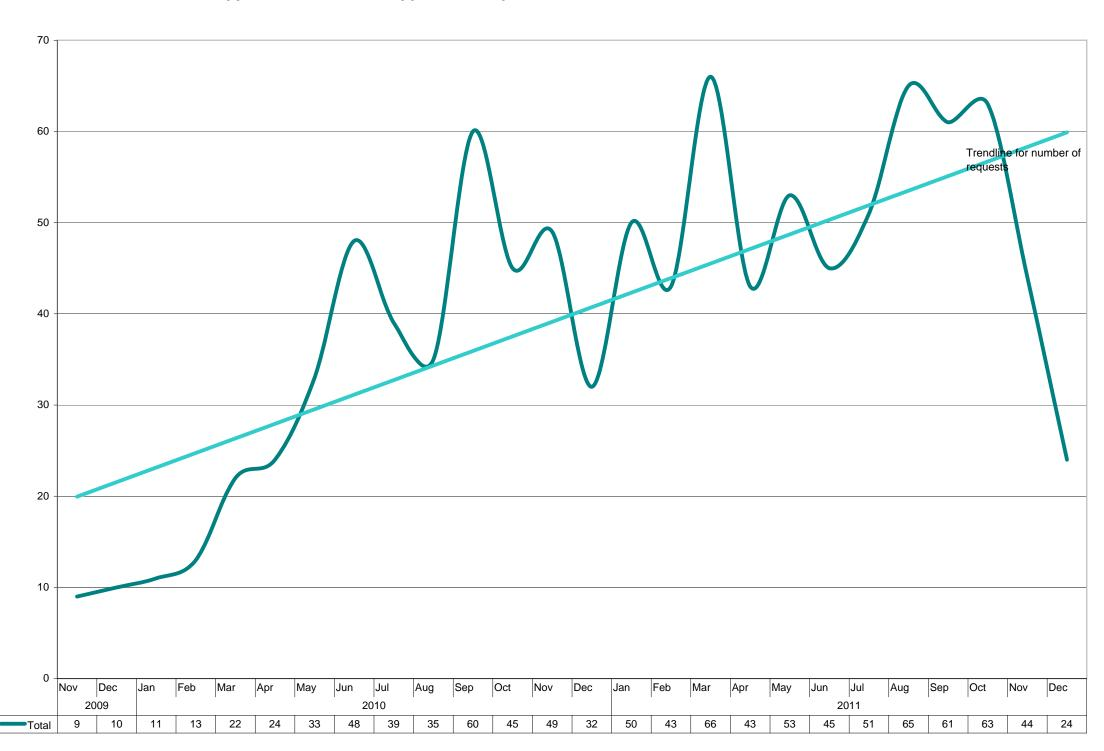
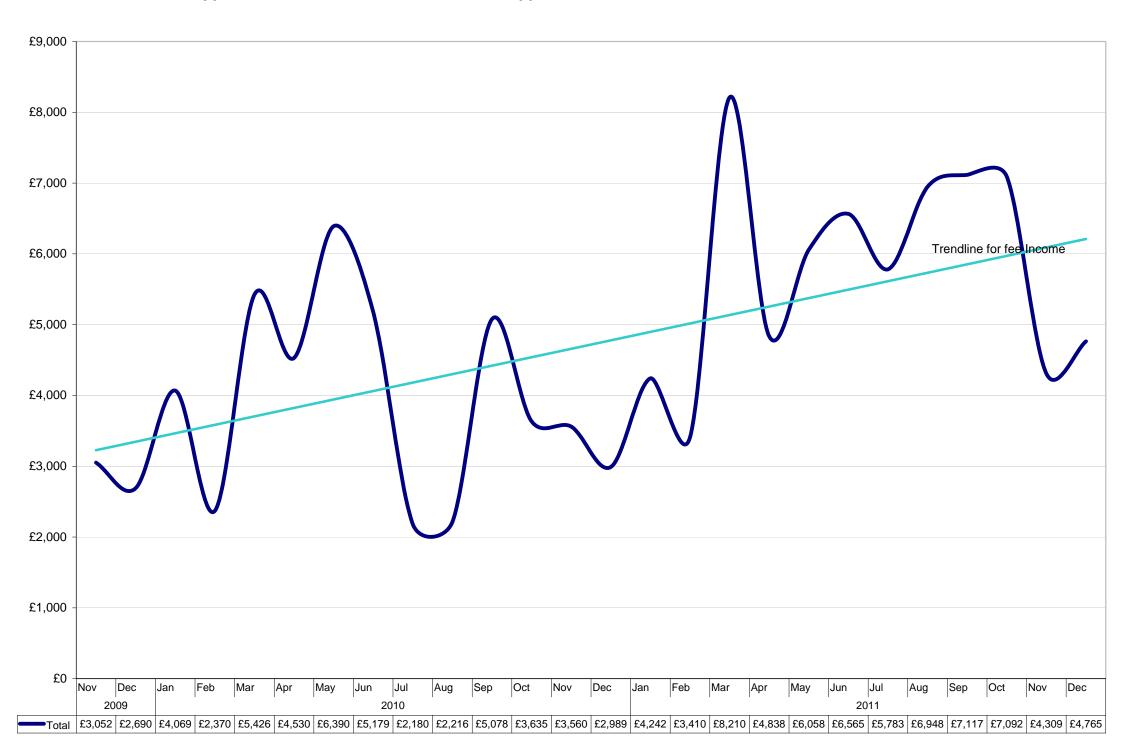
Pre-application charging arrangements Effective from 1st April 2011

Effective from 1st April 2011 Category of development Fees/charges Fees/charges for Fees/charges for			
Category of development	for letter only	office meeting with follow up letter	site meeting with follow up letter
Enlargement or improvement of existing dwellings or other ancillary development within curtilage	£37.50 + £7.50 VAT (£45.00)	£80.00 + £16.00 VAT (£96.00)	£100.00 + £20.00 VAT (£120.00)
Listed building (advice on listed building issues only) Conservation Area advice (incl demolition)	£50.00 + £10.00 VAT (£60.00)	£80.00 + £16.00 VAT (£96.00)	£100.00 + £20.00 VAT (£120.00)
Extensions to listed buildings.	£75.00 + £15.00 VAT (£90.00)	£120.00 + £24.00 VAT (£144.00)	£140.00 + £28.00 VAT (£168.00)
1 - 4 dwellings	£150.00 + £30.00 VAT (£180.00)	£230.00 + £46.00 VAT (£276.00)	
5 - 9 dwellings	£200.00 + £40.00 VAT (£240.00)	£280.00 + £56.00 VAT (£336.00)	
10 - 25 dwellings	£500.00 + £100.00 VAT (£600.00)	£660.00 + £132.00 VAT (£792.00)	
26+ dwellings	To be negotiated dependent on the complexity but based on the above		
Commercial Development			
1 - 999 m ²	£150.00 + £30.00 VAT (£180.00)	£230.00+ £46.00 VAT (£276.00)	
1000 - 9999 m ²	£500.00 + £100.00 VAT (£600.00)	£660.00 + £132.00 VAT (£792.00)	
10000 m ²	To be negotiated dependent on the complexity but based on the above		

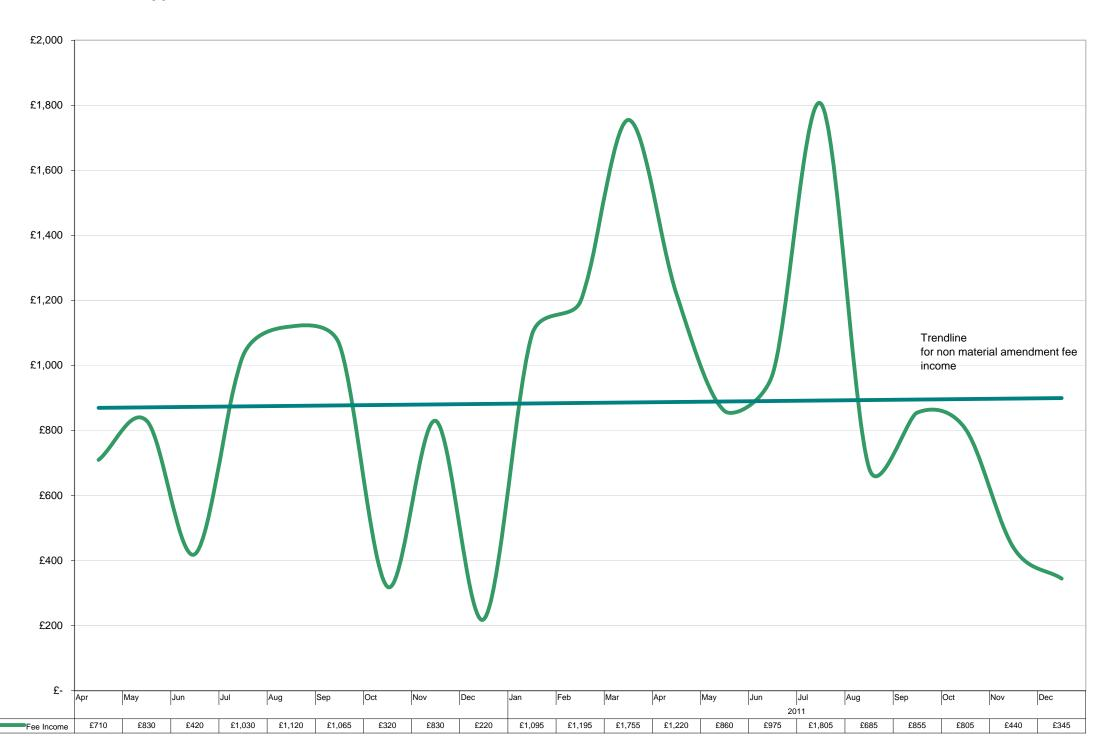
Appendix B - Total Pre-application requests from 1 October 2009 to 31 December 2011



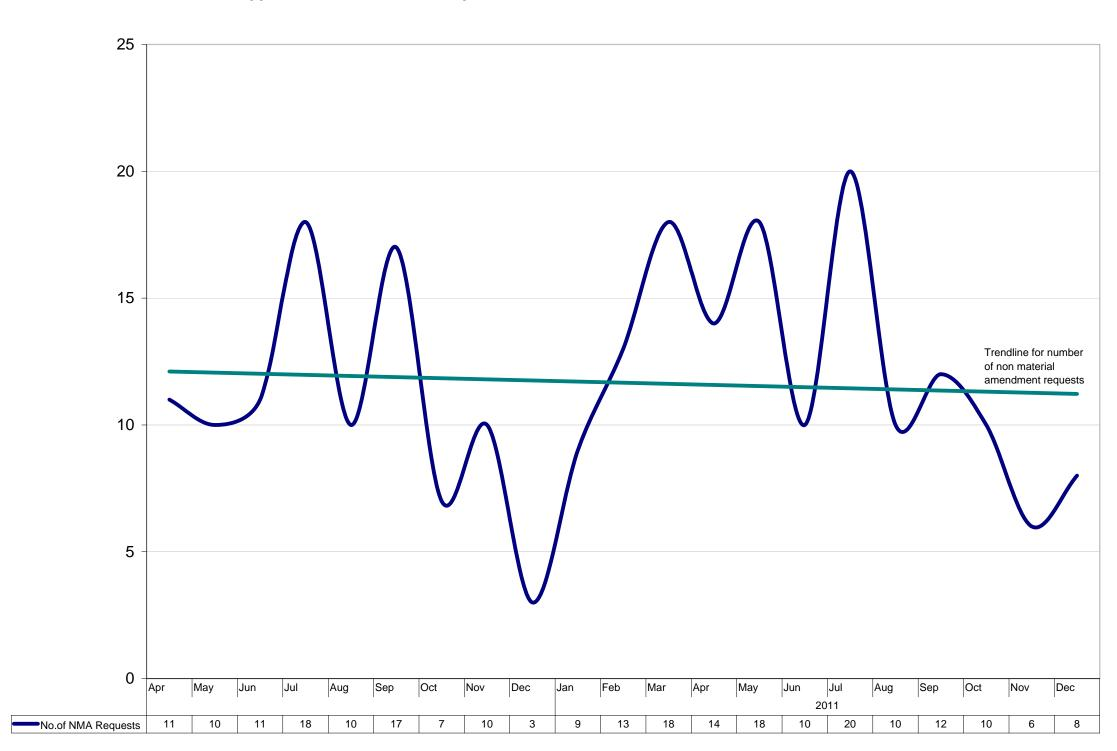
Appendix B1 - Total Fee Income from Pre-application advice 1 October 2009 to 31 December 2011



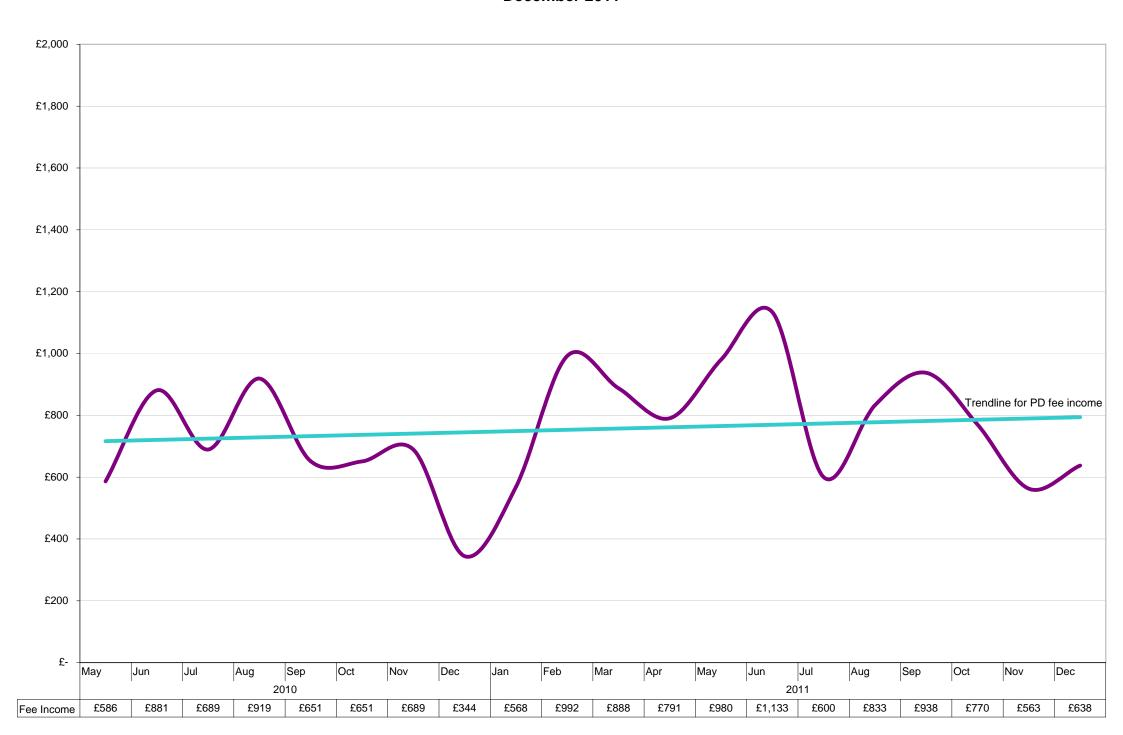
Appendix C - Fee Income from Non Material Amendments between 1 October 2009 and 31 December 2011



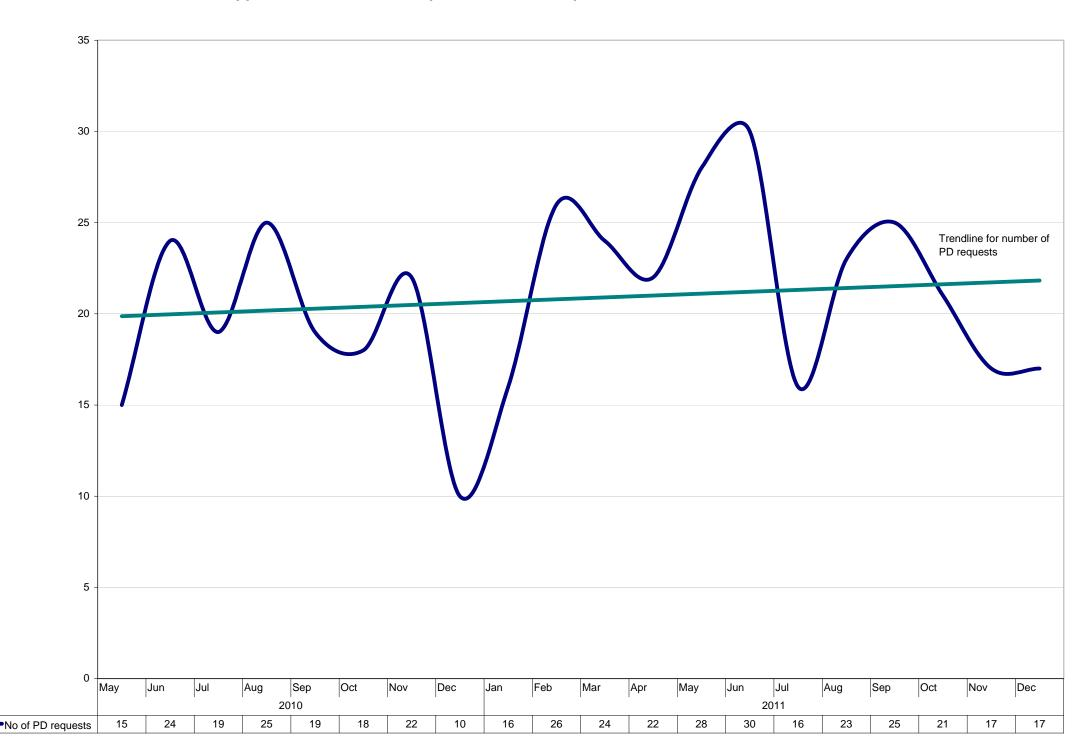
Appendix C1 - No.of NMA Requests between 1 October 2009 and 31 December 2011



Appendix D - No. & Fee Income and number of Permitted Development Requests between 1 April 2010 and 31 December 2011



Appendix D1 - No of PD requests between 1 April 2010 and 31 December 2011



Appendix E - Discretionary Fee Income Comparison April to December 2010 and 2011

